

Austral Resources
Australia Ltd (ASX:AR1)
is a copper cathode
producer with significant
exploration and
development upside



DISCLAIMER & COMPETENT PERSONS STATEMENT

Important Notice and Disclaimer

You must read this notice before reading or making any use of this Presentation (defined below) or any information contained in this Presentation. By continuing to read, use or otherwise act on this Presentation, you agree to be bound by the following terms and conditions, including (without limitation) any modifications to them.

This Presentation has been prepared by Austral Resources Australia Ltd (ACN 142 485 470) ("Austral"). This Presentation does not constitute, and is not to be construed as, an offer to issue or sell, or a solicitation of an offer or invitation to subscribe for, buy or sell securities in Austral. The information in this Presentation is general in nature and does not purport to be all inclusive or to contain all information that may be required to evaluate all of the factors that would be relevant to the recipient in considering the Purpose, or otherwise relating to Austral. The information in this Presentation (including any statement of fact or opinion) is subject to change without notice and has not been independently verified by Austral or any third parties (unless otherwise expressly specified).

This Presentation has been prepared as of 3 November 2021. Austral reserves the right in its absolute discretion to alter this Presentation, but does not undertake to update this Presentation (except to the extent required by law). To the maximum extent permitted by law, each of Austral and its subsidiaries and controlled affiliates (together, the "Austral Group") and each of their respective directors, officers and employees (together, the "Representatives") expressly exclude and disclaim any obligations or undertaking to release any updates, supplements, corrections or revisions to the information in this Presentation to reflect any matter arising or coming to their notice after the date of this Presentation which may affect any matter referred to in this Presentation.

No Recommendation or Advice

This Presentation is not, and should not be construed as a recommendation by Austral or its Representatives to you to participate in any transaction. Neither Austral nor its Representatives makes a representation that it has verified the information in this Presentation.

The information in this Presentation is of a general nature and does not constitute financial product advice, investment advice or any recommendation to acquire securities nor is it intended to form the basis of any investment decision. Nothing in this Presentation constitutes legal, financial, tax or other advice and should not be relied on by the recipient in considering the merits of any particular transaction. It has been prepared without taking into account the objectives, financial situation, tax situation or needs of individuals. Recipients should consider the appropriateness of the information having regard to their own objectives, financial situation, tax situation and needs and seek legal and taxation advice appropriate for their jurisdiction.

Neither this Presentation nor anything contained in it forms the basis of any contract or commitment and it is not intended to induce any person to engage in, or refrain from engaging in, any transaction.

Third Party Information

Certain information in this Presentation has been derived from third parties or publicly available information and the accuracy of that information has not been independently audited or verified by Austral or its Representatives. Accordingly, the accuracy and completeness of that information (and any other information in the Presentation) is not guaranteed.

The Presentation Information may contain forward-looking statements with respect to the Austral Group's businesses and operations, market conditions, results of operations and financial condition, funding requirements and risk management practices. Any forward-looking statements included in this Presentation involve subjective judgment and analysis and are subject to uncertainties, risks and contingencies, many of which are outside the control of, and may be unknown to, Austral or its shareholders or any other person. In particular, they speak only as of the date of this Presentation, they assume the success of Austral's strategies, and they are subject to significant regulatory, business, competitive and economic uncertainties and risks. Actual future events may vary materially from the forward-looking statements and the assumptions on which the forward-looking statements are based. Recipients of this Presentation ("Recipients") are cautioned to not place undue reliance on such forward-looking statements. Austral makes no representation or warranty as to the accuracy, reliability or completeness of information in this Presentation and does not take responsibility for updating any information or correcting any error or omission which may become apparent after this Presentation has been issued. To the extent permitted by law, Austral and its officers, employees, related bodies corporate and agents ("Agents") disclaim all liability, direct, indirect or consequential (and whether or not arising out of the negligence, default or lack of care of Austral and/or any of its Agents) for any loss or damage suffered by a Recipient or other persons arising out of, or in connection with, any use or reliance on this presentation or information.



DISCLAIMER & COMPETENT PERSONS STATEMENT (CONT.)

Financial Information and Modelling

All amounts in Australian dollars unless stated otherwise. The financial information (and associated modelling and financial analysis) contained in or referred to in this Presentation is current as of the date of this Presentation, but is in summary form and indicative only. It has been prepared on the basis of certain assumptions and differs from statutory financial information, and does not purport to be the level or type of information that would be required for financial reporting purposes or for any transaction. No representation or warranty (express or implied) is made as to the reasonableness of the assumptions made within, or the accuracy or completeness of, any such financial information, or associated modelling or financial analysis. Any future investor presentation, disclosure document or other material may include more comprehensive financial information (including a comparison between statutory and pro forma financial information).

Competent Persons' Statement

The information in this announcement that relates to Mineral Assets, Exploration Targets, Exploration Results, Mineral Resources and Ore Reserves is based on and fairly reflects information compiled and conclusions derived by Mr Andrew Beaton and Mr Steven Tambanis, Competent Persons who are Members of the Australasian Institute of Mining and Metallurgy. Mr Beaton is the Site General Manager at Austral and Mr Tambanis is Chief Executive Officer of the Company. Mr Tambanis and Mr Beaton are geologists and have sufficient experience that is relevant to the style of mineralisation and type of deposit under consideration and to the activity being undertaken to qualify as a Competent Person as defined in the 2012 Edition of the 'Australasian Code for Reporting of Exploration Results and Ore Reserves (2012 JORC Code). Mr Tambanis and Mr Beaton consent to the inclusion in this announcement of the matters based on this information in the form and context in which it appears.

Ore Reserve and Mineral Resource Estimate Statements

Detailed information that relates to Ore Reserves and Mineral Resource Estimates is provided in Austral Resources Prospectus, Section 7, Independent Technical Assessment Report and released as an ASX announcement on 1 November 2021 titled "Prospectus". This document is available on Austral's website: www.australres.com and on the ASX. The Company confirms that it is not aware of any new information or data that materially affects the estimates of Mineral Resources and Ore Reserves as cross referenced in this release and that all material assumptions and technical parameters underpinning the estimates continue to apply and have not changed. Austral further confirms that all material assumptions underpinning the production target and forecast financial information derived from the production target as announced on 1 November 2021 "Prospectus" continue to apply and have not materially changed.

Peer comparisons

The comparative information related to other Australian copper explorers and developers has been sourced from recently published public information on their respective websites.

Approval

This presentation has been approved for release by Chief Executive Officer, Steven Tambanis.



Summary: Austral (AR1) is a copper cathode producer with significant exploration and development upside

Simple Value Proposition	 Austral owns and operates the Mt Kelly heap leach SXEW facility, 115km NW of Mt Isa, north Queensland Austral's Anthill Mine has a 5Mt JORC Reserve, containing 47,500t of contained copper. The project will produce ~10,000t p.a. of Copper cathode for 4 years, from Q2, 2021
Key Metrics	 Listed on the ASX early November, raising A\$30m Anthill mine development underway: equipment being mobilised, environmental bonds lodged, all permitting in place. Tier 1 Mining Contractor - Thiess Mining Mt Kelly plant being prepared for 5,000tpd ore deliveries expected to commence Q1 2022 Anthill NPV is A\$134m and \$160m cashflow at a copper price of US\$8,180/t
Superb Exploration Tenure and Data	 1,940km² of prime exploration tenure in the heart of the Mt Isa District. Target rich environment – 49 exploration prospects. Commencing regional structural geology review, upgrading of historic geophysics, geochemical sampling as a precursor to drilling Exploration is self-funded from Anthill cashflow
Sulphide Development Upside	 420,000t of contained copper in Austral's JORC Mineral Resource Estimate, of which most resources are sulphides. Reviewing development options



A pure-play Australian copper company: shovel ready mine, significant exploration upside and scalable production facilities.



DIRECTORS & MANAGEMENT



Phillip Thomas Non Executive Chairman

- Significant experience in the roles of CEO and Chairman of several ASX and TSX mining companies, geologist with expertise in exploration, mine feasibility, processing, operations, mineral trading, corporate strategy and valuation
- International and local experience includes Macquarie Bank, ABN-Amro, CEO of Admiralty Resources, Arrowstar Resources, AIS Resources
- FAusIMM, MAIG, and Certified Mineral Valuer, Director and past Chairman of the Australasian Institute of Mineral Valuers and Appraisers, CP in Copper



Steve Tambanis *CEO*

- A geologist with extensive management and operational experience gained across large and small mining companies in Copper, gold and other resources
- Prior to Austral, Steve held the position of CEO of North Stawell Minerals, Managing Director of ASX listed Black Rock Mining Limited and Technical Director of Goldminex Resources
- Steve has successfully recruited, developed and mentored exploration teams in a number of jurisdictions



Dan
Jauncey
Executive
Director

- Founder and CEO of Matilda Equipment; a high margin, national rental company providing late model, low-hour ancillary equipment to the mining industry – acquired by Emeco Group in 2018
- +20 years' experience in the mining services industry with expertise in procurement and disposal
- Founder and major shareholder of Austral Resources



Luke Johnstone *CFO*

- +14 years' experience in business management and private equity
- Co-founded a corporate advisory firm with a focus on mining, energy and infrastructure projects
- CFO of Austral Resources since 2019



Jeff Innes Non-Executive Director

- A mining engineer with over 40 years' experience in the industry with demonstrated performance in operations, strategic planning, feasibilities, mine expansion and restructuring
- Senior roles include General Manager with MIM, Joy Global, HSE Mining, BHP and Ok Tedi Mining Limited
- Fellow and Chairman of the North Queensland Branch AusIMM



Shane O'Connell

- +20 years' experience in senior management roles across multiple industries
- Managing Director and CEO of a private earthmoving company that specialised in civil engineering and rehabilitation works
- · 2 years as Managing Director of Austral Resources



PROJECT, INFRASTRUCTURE, HISTORY & OFFTAKE

Anthill Project	 Anthill Mine development underway with ore deliveries planned to begin in Q1 2022. Planned production of ~10,000t p.a. of Copper cathode for 4 years. The Project possesses an NPV of A\$134m and IRR of 276%, however at current Cu pricing the NPV >A\$180m.
Mt Kelly Processing Infrastructure	 Mt Kelly is an operating SXEW processing facility, 115km north of Mt Isa. Heap leach SXEW technology. Crushing, agglomeration, stacking, with 30,000 tpa solvent extraction and electrowinning capacity. Mt Kelly is the only operating heap leach SXEW plant in Australia and produces LME Grade-A copper cathode. The plant retains a ~\$160m replacement value
History	 In 2007, CopperCo began open pit mining operations. In 2009, CST purchased the Lady Annie Project from Cape Lambert. Between 2010 and 2016, CST conducted operations across the deposits, produced 91kt of LME Grade A copper cathode, generating US\$662m revenue and US\$218m operating profit. Austral acquired the assets in July 2019.
Offtake	Austral has a rolling offtake agreement with Marubeni Corporation.









IMMEDIATE COPPER PRODUCTION



PROJECTED TIMELINE - ALREADY IN PRODUCTION

Austral intends to commence Anthill mining in January 2022, with Ore deliveries expected in March/April 2022 and 1,000t of cathode produced per month by from 2022#

- Rapid ramp-up of cathode production and sales revenue. Steady-state full production achieved within 5 months of commencing heap stacking.
- Mt Kelly has 30,000tpa nameplate capacity, which can easily process additional ore feed.

	20	2021 2022									
	November	December	January	February	March	April	May	June	July	August	
Austral Listing	\checkmark										
Mt Kelly Plant Refurbishment											
Anthill Creek Diversion											
Anthill Pre-stripping (t)			731,000	975,000	1,437,000	1,299,000	1,287,000	1,239,672	1,463,000	1,414,000	
Anthill Ore Mining (t)				450	25,500	164,000	176,000	163,000	158,000	161,000	
Ore delivery to Mt Kelly (t)					15,000	140,000	155,000	150,000	155,000	155,000	
Ore stacking Mt Kelly (t)						115,000	150,000	150,000	150,000	150,000	
Cathode Production tonnes	100	175	100	100	80	150	600	950	1,000	1,200	
Copper source		Rem	mnant Mining production Anthill Copper Production								
Gross Sales Revenue A\$M*	\$1.28	\$2.23	\$1.28	\$1.28	\$1.02	\$1.91	\$7.65	\$12.11	\$12.75	\$15.30	

AUSTRAL RESOURCES

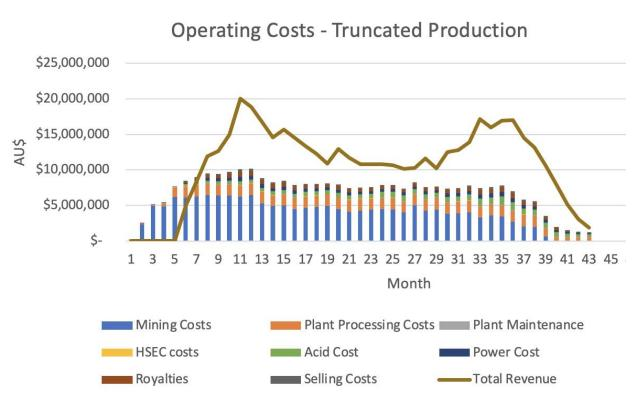
^{*} At A\$12,750/t copper price. # Weather dependent

CSA GLOBAL - INDEPENDENT TECHNICAL ASSESSMENT REPORT (ITAR)

- CSA modelled the Anthill Project for Ore Reserve Estimate validation
- The assessment assumes a conservative average Cu price of US\$8,180/t at A\$0.71

NPV _{7.5%}	A\$134
IRR	276%
Free Cash Flow	A\$159

- The project delivers a total copper production of 40.4kt Copper at a C1 cost of A\$7,270/t copper or US\$2.40/lb
- At a copper price of US\$9,300/t and A\$0.726, the NPV_{7.5%} is A\$183m



Note:

The production rate and derived forecast financial information is subject to a number of assumptions regarding the Modifying Factors set out in Table 1 of the JORC Code which is detailed in the Independent Technical Assessment Report (ITAR). The ITAR is included in the Austral Prospectus and is available on Austral's website.





PRODUCTION UPSIDE & EXPLORATION POTENTIAL

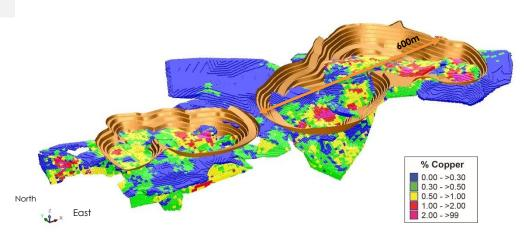


TENURE, RESERVES, RESOURCES AND EXPLORATION POTENTIAL

Granted Exploration Leases 1,940km² Access Authority and 53km² of Mining Leases covering all operations, including haul **Tenure** and access roads. Reserves & • JORC Ore Reserve Estimate: Anthill **5.06Mt** @ **0.94% Cu** (47.5kt of contained Cu) Resources • JORC Mineral Resource Estimate: **60Mt** @ **0.70% Cu** (420kt contained Cu) Target rich environment with 49 existing prospects located in the world class **Exceptional**

self-funded **Exploration** Potential

- Mt Isa copper province.
- Multiple oxide targets have been identified for follow up.
- Sulphide Resources are set to be evaluated in 2022.
- **Exploration to be funded from cashflow** as Anthill commences production.



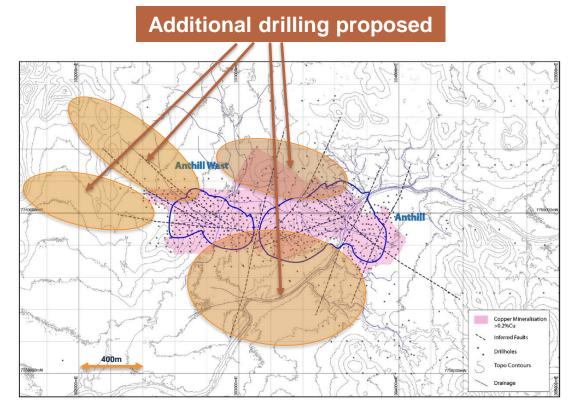
LADY ANNI LADY BRENDA FLYING HORSE McLEOD HILL ARO ML **ARO EPM Application** ARO EPM

Existing 1,940km² EPMs



ADDITIONAL RESOURCE POTENTIAL AT ANTHILL

- Anthill has potential to quickly define additional oxide resources:
 - Immediately outside of the current optimised US\$8,200 pit shell by dropping cut-off grade.
 - Extensional mineralisation further along interpreted and drilled fault zones – drilling planned.
- Anthill oxide mineralisation remains open along strike, to the southeast, northwest and southwest.
- Sulphides beneath the Anthill oxide zone have potential to be exploited in the future.
- An evaluation programme for additional oxide resources is planned during the first 12 months of mining at Anthill.



Current pit outlines in blue for anthill pit. Pink zone is the 0.2% copper resource outline and areas of proposed drilling in brown



SIGNIFICANT REGIONAL PROSPECTIVITY

Austral currently has 49 exploration targets within its 1,940km² of granted tenure

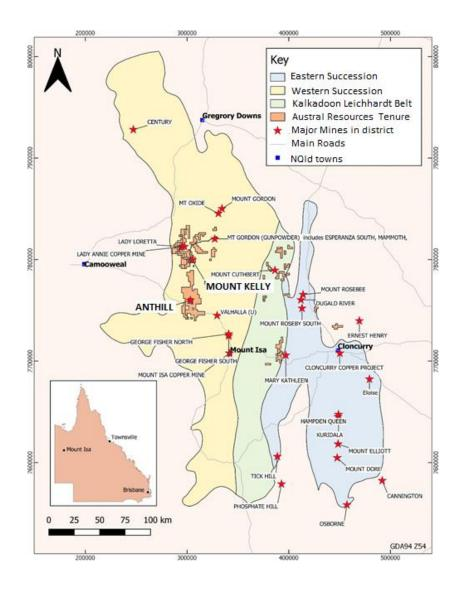
The Mt Isa inlier hosts many world class copper and base metal mines. Austral's tenure contains a JORC Mineral Resource Estimate with over 400,000 tonnes of contained copper, providing a compelling platform for further discoveries through exploration.

Oxide Potential:

- Previous exploration was primarily focused on eight mining areas. There are numerous untested anomalous copper prospects and regional targets yet to be followed up. Tenure is under explored.
- Significant short-term potential to define additional oxide resources at Anthill
- >20 Initial Priority Targets within 50kms of Mt Kelly have been identified.

Sulphide Potential:

- Copper sulphide mineralisation lies beneath the oxide copper at the Flying Horse, Mount Clarke, Lady Annie, Lady Brenda and Anthill mines.
- Previous exploration has intersected sulphide mineralisation at depths from 75m to 400m.
- Copper sulphides would be amenable to mining (beneath oxide resources) and concentrate production if sufficient open pit tonnes and grade can be defined.

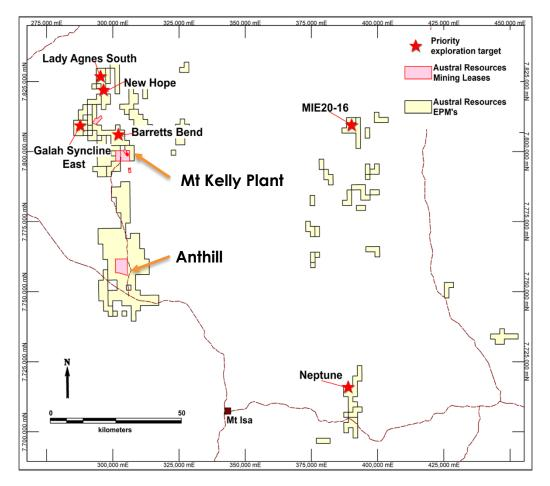




EXPLORATION STRATEGY – FUNDED BY ANTHILL CASHFLOW

Exploration is being revamped to review historic datasets, update and acquire new geophysics, significantly increase geochemical sampling and update structural interpretation.

- 1. Oxide ore within 50km of Mt Kelly to extend production beyond four years
 - Numerous coincident geochemical/structural targets.
 - Reprocessing historic geophysics and new geophysical surveys planned.
- 2. Increasing the sulphide mineralisation inventory beneath known open pits and further drilling existing sulphide mineralised prospects
 - Most existing pits had drilling stop upon reaching sulphides as the focus was only on oxide mineralisation.
 - Potential to define substantial additional sulphide resources with cost effective drilling.
- 3. Discovering new sulphide orebodies outside of the existing exploration target set broaden the search envelope
 - Structural review underway of entire tenure holdings to rank target areas.
 - Update existing geophysics (reprocess) and acquisition of new datasets.
 - Application of IOCG and Isa-style target models.



Six priority targets planned out of the existing 49 target portfolio.







CAPITAL STRUCTURE

With an EV of \$100m, Austral listed at \$89m market capitalisation, \$17m cash and \$28m debt.

Capital raising completed, listed on the ASX 03 November:

- Issued 150m shares at \$0.20 to raise \$30m.
- Dan Jauncey will retain 58.94% of the issued capital at listing, escrowed for 2 years.

Use of Funds:

- \$13.5m of new equity will be allocated to commencing Anthill mining, Mt Kelly working capital and drilling priority exploration targets.
- Repayment of loans totaling \$14m which are related to procuring the business in 2019.

Proforma Balance Sheet:

- Post IPO, Austral will have cash at bank of \$17m and a long-term senior secured debt facility of \$28m.
- A debt facility (\$30m) is in place with Wingate Investment Partners.
- FX hedge is active and copper hedging will be implemented for 30% of Anthill production.

Use of Proceeds	AUD
Exploration	\$5.0 million
Operating expenses	\$4.0 million
Capital Expenditure - Anthill	\$1.5 million
Capital Expenditure - Mt Kelly	\$1.4 million
Working capital	\$1.6 million
Costs of the offer	\$2.5 million
Loan repayment	\$14 million
Total uses of funds	\$30 million

Shareholder(s)	Shares	%
Dan Jauncey and nominees	262,500,000	58.94%
Harvey Family Office	15,000,000	3.37%
Other shareholders (seed and brokers)	17,875,000	4.01%
IPO investors	150,000,000	33.68%
Total	445,375,000	100.00%

IPO Structure	
Offer price per share	\$0.20
Gross proceeds from the Offer	\$30 million (before costs)
Shares on issue following the Offer	445,375,000
Performance Rights	44,537,500
Options	10,000,000
Indicative market capitalisation at the Offer Price on completion of the Offer (undiluted)	\$89.08 million



INVESTMENT HIGHLIGHTS

Austral Resources is strategically positioned as a producing, pure play Copper Company in a tier 1 jurisdiction.

In Production

- Shovel-ready Anthill Project to produce 40,000t of LME Grade A copper cathode over four years
- Immediate start
- Mount Kelly heap leach SX/EW facility is operational and has spare capacity to treat more ore

Excellent exploration potential

- Clearly defined exploration program to increase oxide resources and mine life, with tenure that provides a target rich environment – 49 targets for initial review. Self funded through cashflow
- Exciting runway to increase sulphide resources and review a sulphide processing strategy

Mount Isa: a prolific copper region

- Mount Isa district is a prolific copper region, containing numerous other copper assets/companies
- Austral's Mt Kelly plant is ideally positioned to promote regional consolidation
- \$160m replacement value

Pure Copper Exposure

- Looking to become one of few pure-play copper companies on the ASX
- Leveraged to Cu price increases via near-term production

Significant Inventory

- Large JORC Mineral Resource Estimate of 60Mt @ 0.70% Cu (approx. 423kt of contained Cu)
- Meaningful copper inventory to be further expanded through exploration and discovery





CONTACTS

Dan Jauncey

Executive Director

dan@australres.com


Steve Tambanis

Chief Executive Officer

steve@australres.com
+61 407 689 231

www.australres.com

Level 9, 60 Edwards Street Brisbane 4000 07 3520 2500



APPENDIX SLIDES





MINERAL RESOURCE & ORE RESERVES*

Austral holds 15 Mining Leases and 14 Exploration Permits (Lady Annie Project only). Mineral Resources, Ore Reserves and all mining and processing infrastructure are located on the Mining Leases.

Mineral Resource Estimate*

	Tonnes (millions)	Cu (%)	Ca (%)	Mg (%)
Measured	10.35	0.72	3.6	2.2
Indicated	35.71	0.72	4.9	2.9
Inferred	14.43	0.64	4.4	2.6

^{*}at a 0.3% Cu cut-off

- Global JORC compliant Mineral Resource Estimate of 60Mt @ 0.70% Copper (423kt of contained copper)
- Sulphide mineralisation makes up 212kt of contained copper (50% of the global resource)
- Transition mineralisation contains 122kt of contained copper (26.5% of global resource)
- Oxide mineralisation makes up 99kt of contained copper (23.5% of global resource)
- 423kt of contained copper in total (inclusive of the Anthill Ore Reserve)

Ore Reserves Estimate

	Tonnes (millions)	Cu (%)	Ca (%)
Proved	1.86	0.93	0.51
Probable	3.20	0.95	0.64
Total	5.06	0.94	0.59

- Austral's Anthill Project contains a JORC compliant Ore Reserve Estimate of 5.06Mt @ 0.94% copper (47.5kt of contained copper)
- This is expected to deliver ~40,000t of copper cathode over a four-year period



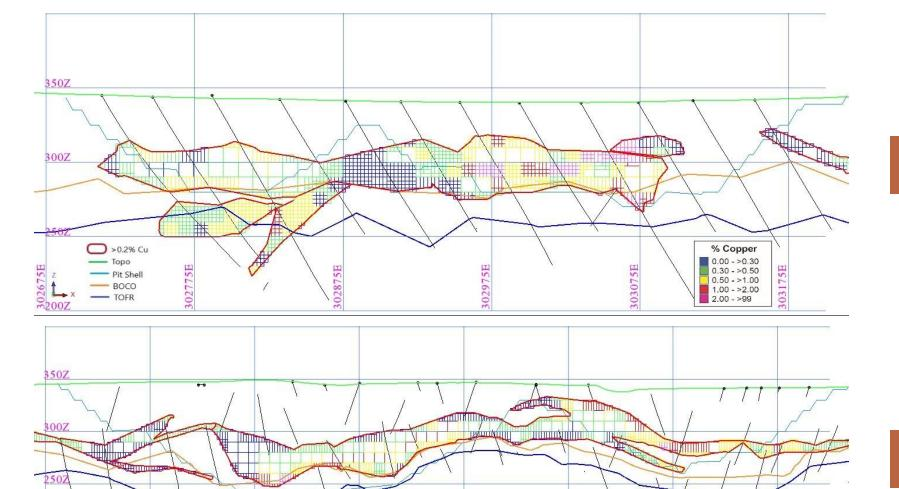


JORC MINERAL RESOURCE ESTIMATED BY DEPOSIT

Donosit	Metaviel Turns	Measured			Indicated			Inferred			Total						
Deposit	Material Type	Mt	Cu%	Ca%*	Mg%*	Mt	Cu%	Ca%*	Mg%*	Mt	Cu%	Ca%*	Mg%*	Mt	Cu%	Ca%*	Mg%*
	Oxide	2.70	0.77	0.3	0.2	6.10	0.71	0.3	0.3	0.10	0.37	0.3	0.3	8.90	0.73	0.3	0.3
Anthill	Transition	0.30	0.90	5.8	3.3	1.80	0.76	5.6	3.2	0.30	0.47	5.5	3.3	2.40	0.74	5.6	3.2
Anum	Sulphide	0.02	0.70	5.9	3.4	0.80	0.61	5.5	3.1	1.70	0.54	6.5	3.9	2.50	0.57	6.2	3.7
	Total**	3.00	0.79	0.8	0.5	8.70	0.71	1.9	1.2	2.10	0.52	6.0	3.6	13.80	0.70	2.3	1.4
	Oxide	0.72	0.47	0.7	0.7	0.57	0.44	0.6	0.6	0.01	0.34	0.1	0.1	1.30	0.46	0.6	0.6
Flying	Transition	0.76	0.59	5.0	2.9	1.37	0.61	4.3	2.6	0.06	0.56	2.7	1.5	2.19	0.60	4.5	2.6
Horse	Sulphide	0.95	1.16	5.1	2.9	5.75	0.85	5.9	3.4	4.01	0.77	5.2	3.1	10.71	0.85	5.5	3.3
	Total**	2.42	0.78	3.8	2.2	7.69	0.78	5.2	3.0	4.08	0.77	5.1	3.1	14.20	0.77	4.9	2.9
	Oxide	0.51	0.56	1.0	0.6	1.35	0.44	0.5	0.5	0.03	0.40	0.4	0.7	1.89	0.47	0.6	0.5
Lady	Transition	1.94	0.68	8.0	4.7	3.33	0.83	8.1	4.9	0.12	0.57	9.2	5.8	5.39	0.77	8.1	4.8
Annie	Sulphide	0.55	0.91	8.3	4.9	3.84	0.89	9.7	5.9	0.49	0.58	10.4	6.5	4.88	0.86	9.6	5.9
	Total**	3.00	0.70	6.9	4.0	8.52	0.80	7.6	4.6	0.64	0.57	9.7	6.1	12.16	0.76	7.5	4.6
	Oxide	0.33	0.43	1.6	1.0	2.76	0.39	1.3	0.9	0.16	0.35	2.2	1.4	3.25	0.39	1.4	1.0
Lady	Transition	0.29	0.57	10.2	5.8	2.99	0.52	8.9	5.2	0.65	0.46	7.4	4.6	3.94	0.51	8.7	5.1
Brenda	Sulphide	0.02	0.42	2.6	1.3	0.45	0.56	10.4	6.2	0.37	0.45	7.1	4.2	0.84	0.51	8.7	5.2
	Total**	0.64	0.49	5.5	3.2	6.20	0.47	5.6	3.4	1.18	0.44	6.6	4.0	8.03	0.46	5.7	3.5
	Oxide	-	-	-	-	0.10	0.63	1.0	0.4	0.10	0.52	0.7	0.3	0.20	0.58	0.9	0.4
Lady	Transition	0.10	0.93	5.7	3.2	1.30	0.84	4.5	2.5	0.70	0.55	2.2	1.2	2.10	0.75	3.8	2.1
Colleen	Sulphide	0.10	1.08	0.7	0.4	1.90	1.14	6.1	3.3	3.60	0.75	3.5	2.0	5.60	0.89	4.4	2.4
	Total**	0.10	1.00	3.3	1.9	3.30	1.01	5.3	2.9	4.40	0.72	3.2	1.8	7.90	0.84	4.2	
	Oxide	0.15	0.46	0.4	0.6	0.35	0.43	0.2	0.5	0.02	0.48	0.3	0.8	0.52	0.44	0.3	0.5
Mount	Transition	0.41	0.55	1.5	1.0	0.16	0.47	2.2	1.3	0.00	0.46	6.4	2.8	0.57	0.53	1.7	1.1
Clarke	Sulphide	0.36	0.61	1.2	0.8	0.69	0.57	1.9	1.2	0.50	0.55	2.4	1.4	1.55	0.57	1.9	1.2
	Total**	0.92	0.56	1.2	8.0	1.20	0.52	1.5	1.0	0.52	0.55	2.4	1.4	2.64	0.54	1.5	1.0
	Oxide	-	-	-	-	-	-	-	-	0.48	0.35	-	-	0.48	0.35	-	_
McLeod	Transition	-	-	-	-	-	-	-	-	0.55	0.57	-	-	0.55	0.57	-	-
Hill	Sulphide	-	-	-	-	-	-	-	-	0.39	0.56	-	-	0.39	0.56	-	_
	Total**	-	-	-	-	-	-	-	-	1.42	0.49	-	-	1.42	0.49	-	_
	Oxide	0.14	0.67	-	-	0.03	0.62	-	-	0.02	0.53	-	-	0.19	0.65	-	_
Swaaman	Transition	-	-	-	-	0.07	0.60	-	-	0.04	0.45	-	-	0.11	0.55	-	_
Swagman	Sulphide	-	-	-	-	-	-	-	-	0.03	0.45	-	-	0.03	0.45	-	_
	Total**	0.14	0.67	-	-	0.10	0.61	-	-	0.09	0.47	-	-	0.33	0.60	-	_
	Oxide	4.55	0.66	0.5	0.4	11.26	0.58	0.6	0.5	0.92	0.38	0.5	0.4	16.73	0.59	0.6	0.5
Total	Transition	3.80	0.66	6.6	3.9	11.02	0.70	6.9	4.1	2.42	0.52	3.8	2.3	17.25	0.67	6.4	3.7
Total	Sulphide	2.00	0.98	5.0	2.9	13.43	0.86	6.9	4.1	11.09	0.69	4.8	2.9	26.50	0.80	5.9	3.5
	Total**	10.35	0.72	3.6	2.2	35.71	0.72	4.9	2.9	14.43	0.64	4.4	2.6	60.48	0.70	4.6	2.7



ANTHILL BLOCK MODEL SECTIONS - 7759110N



303650E

WEST PIT SECTION

EAST PIT SECTION

% Copper

0.00 - >0.30 0.30 - >0.50 0.50 - >1.00

1.00 - >2.00

2.00 - >99



200Z

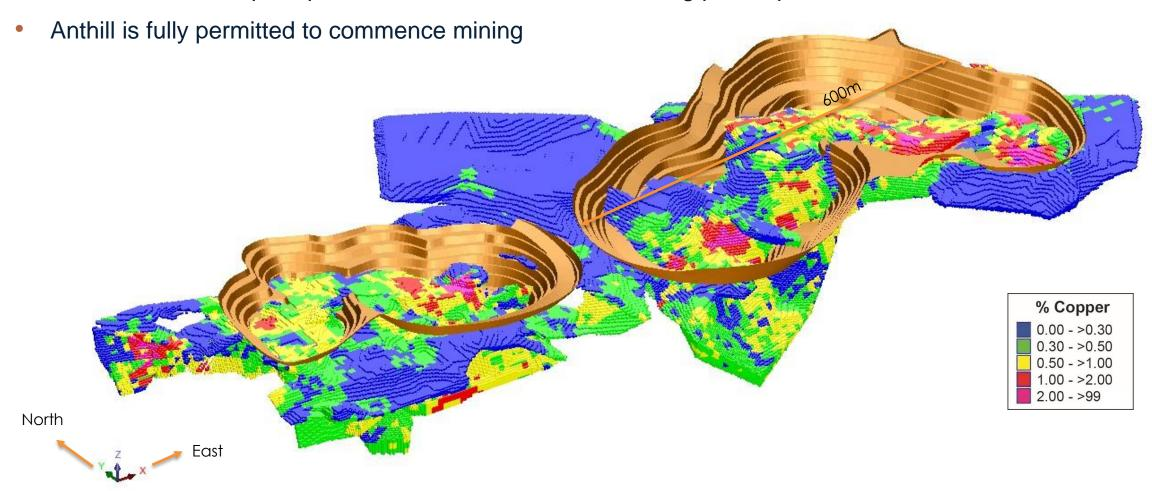
303250E x 202 202 >0.2% Cu

Pit Shell
BOCO

TOFR

ANTHILL BLOCK MODEL

First ore from east pit is planned 3 months after commencing pre-strip.







PROJECT READINESS

Detailed work underway to enable commencement of operations: permits, licenses, contracts, Native Title and landowner access agreements. Refurbishment and detailed maintenance to ensure equipment is fit for purpose, safe, reliable and with appropriate critical spares inventory.

Mt Kelly Readiness Audit

 Independent Audit carried out by PPM Global to assess the Heap Leach, SX, EW and Acid storage and distribution systems

Crushing, Agglomeration and Stacking

 Crushing Circuit, Agglomerator, conveyor refurbishment – new conveyor rubber, rollers, guarding and compliance upgrades.

SX/EW Processing Facility

- Filter press refurbished, spare rectiformer being refurbished, Cell house upgrade, Structural and OHS refurbishment. Chemical bunding upgrades.
- Spares inventories reviewed

Contracts finalised for:

- Earthmoving contractor, power generation, process metallurgy, laboratory services, acid supply, crushing and stacking management, catering and camp management
- Mine engineering and geology team in place

Landowner access agreements for mining and exploration

In place

Native title agreements in place

- Land clearance completed at Anthill Mine
- Cultural Clearance completed. Native Title implementation committees formed

Environmental permits and bonds

- Environmental Authority updated and bonds calculated
- Department of Resources, Department of Environment and Science
 - Mining Leases and Exploration Permits in good order
 - Mt Kelly ready for pre wet season audit
- Exploration team recruitment underway



COPPER MARKET

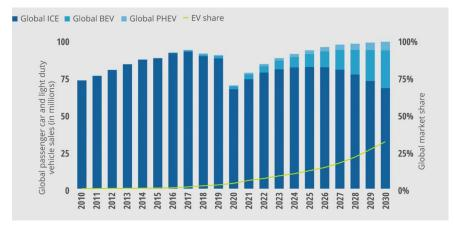
Long Term fundamentals for copper appear strong.

- A strong outlook underpinned by global economic growth given wide use for copper (construction, power, industrials, automotive and consumer goods)
 - More recent growth due to COVID-19 stimulus related infrastructure spend.
 - Incremental upside from growing de-carbonisation / electrification trends
- Average copper in ICE vehicle of ~20kg vs. 40-60kg in hybrid and ~80kg in an EV¹
- EV's sales expected to grow from 10 million in 2025 to 32 million by 2030³
- A key component in growing renewable energy sector
- Overall demand for copper expected to increase an average 4% p.a to 27.3Mtpa in 2023
- Refined production was steady in 2020 at 25Mt despite COVID-19 and is expected to increase an average 3% p.a. through to 27Mtpa in 2023²
- New sources of supply are required to meet this longer-term supply deficit
- Copper price recovered faster than expected following COVID-19 impact due to various government stimulus packages, reaching high of over \$10,000/t in May 2021 – versus ~\$6,700/t over the past decade²
- Consensus forecasts (mean) for prices to soften into 2022 with an easing of short-term pressure on LME stocks and new production
- Longer term forecasts provide a wide range however important to note that low end is still high, relative to historic pricing

Notes.

- International Copper Study Group (ICSG), The World Copper Factbook 2020, at https://www.icsg.org/index.php/component/jdownloads/finish/170/3046
- . Resource Energy Quarterly June 2021
- Electric Vehicle outlook 2021. Source: BloombergNEF EVO 2021 (turtl.co)
- Deloitte, Electric Vehicle Trends
- 5. IRESS, Bloomberg

EV's as a Mix of Annual Global Vehicle Sales⁴



Price Outlook for Copper⁵





MT KELLY INFRASTRUCTURE

Austral will utilise existing operating infrastructure to process the Anthill ore. The company will continue processing ore that was mined during the Company's recent remnant mining campaign to ensure early cash flow.

- SX-EW facility (~30kpa capacity)
- Heap leach pads
- Crushing, screening, agglomerating, conveyors and radial stacking infrastructure
- Shared road access agreement for Lady Annie and Anthill Project
- Workshops, offices, laboratory, storage for acid (1 million litres) and fuel (300 kilolitres)
- Spare capacity to process additional ore feed













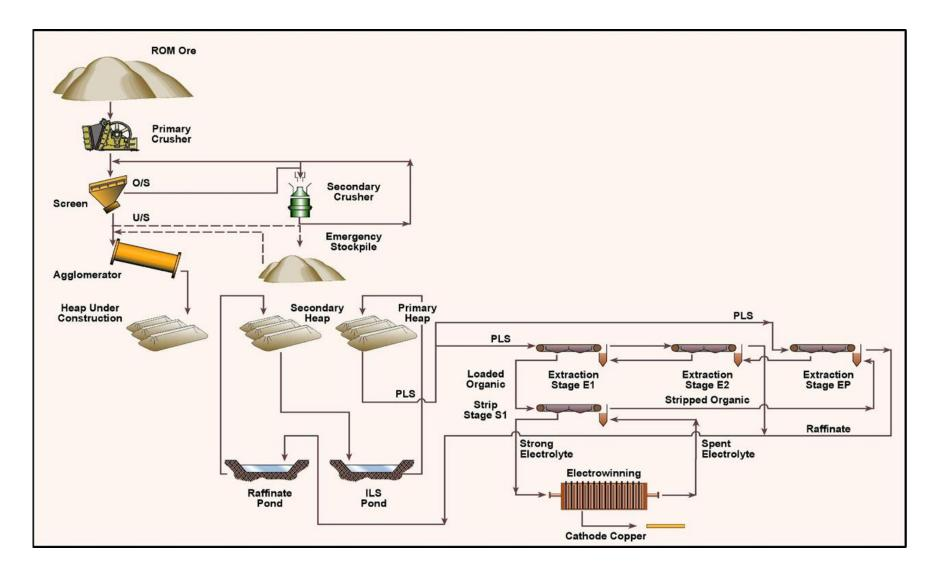








PROCESS FLOWSHEET

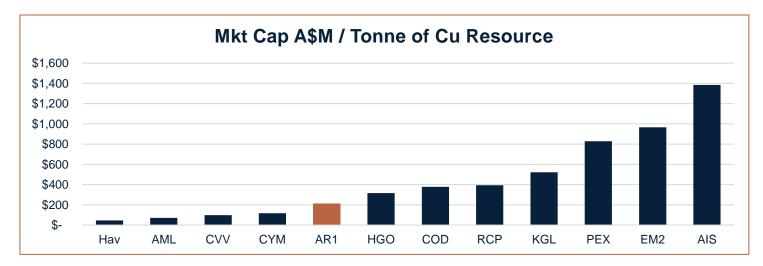


- Austral utilises a simple process for Copper cathode production
- The processing facility has been operating since 2007
- Estimated processing unit cost of A\$2,400/t
 Cu cathode
- Annual sustaining capital estimated at A\$500,000



PEER VALUATION - COMPARATIVE

Plant	Producing	Code	Company	Mkt Ca	р А\$М*	Mt Cu Resource**	Mkt Cap A\$	/t Cu Resource
No		HAV	Havilah	\$	60	1.30	\$	46
No		AML	Aeon	\$	42	0.59	\$	71
No		CVV	Caravel	\$	180	1.84	\$	98
Yes	No	CYM	Cyprium	\$	129	1.10	\$	117
Yes	Oxide	AR1	Austral Resources	\$	89	0.42	\$	210
Yes	sulphide	HGO	Hillgrove	\$	57	0.18	\$	317
No		COD	Coda Minerals	\$	94	0.25	\$	378
No		RCP	Redbank Copper	\$	35	0.09	\$	393
No		KGL	KGL Resources	\$	222	0.43	\$	521
No		PEX	Peel Mining	\$	106	0.13	\$	828
No		EM2	Eagle Mountain	\$	165	0.17	\$	966
Yes	sulphide	AIS	Aeris	\$	423	0.31	\$	1,384
				*14Sept		**Cu Equivalent		



Austral's tenure holds 420kt of contained copper in a Mineral Resource Estimate, 49 exploration targets and a comprehensive historic database in the fertile Mt Isa copper mineralised province. The Company is confident that this highly prospective tenure will deliver new copper resources through exploration.

